

# Carbon Monoxide Gas Sensor (Model: MQ-E4-CO)

# Manual

Version: 1.2

Valid from: 2014-05-01

Taiyuan Tengxing sensor technology Co., Ltd

## Statement

 The copyright of instructions belong to Taiyuan Tengxing sensor technology Co., Ltd(hereinafter referred to as the Company), nobody is allowed to copy, translate, spread or store without written approval.

2. Thanks for using our product. In order to use the products more smoothly, reduce faults result from inappropriate using, please read the instructions carefully before using and follow the rules suggested strictly. Anyone who don 't follow the instructions, disassemble or change the internal components without permission will afford the loss.

3. The color, style and size of the product is subject to the object you received.

4. The company follows the idea of scientific and technological progress, make efforts to product-improving and technology-innovating. So we have the right to improve product without prior notice.

5. Please make sure it 's valid before using the instructions. Any good suggestions from you is welcomed.

6. The instructions should be well kept.

Taiyuan Tengxing sensor technology Co., Ltd

### MQ-E4-CO Carbon Monoxide Gas Sensor

#### Profile

MQ-E4-CO carbon monoxide gas sensor is constant potential electrolysis type. Oxidation-reduction reaction with carbon monoxide and oxygen take place respectively on the working electrode and on the counter electrode. The process releases electric charge and generates current. The current is in direct proportion to the concentration of carbon monoxide. So the concentration of the target gas could be got by measuring the value of current.

#### Features

Low consumption, high precision, high sensitivity, wide linear range, good anti-interference ability, excellent repeatability and stability.

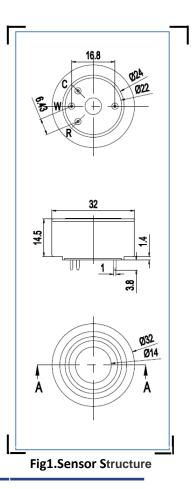
Stable 1.

#### Main applications

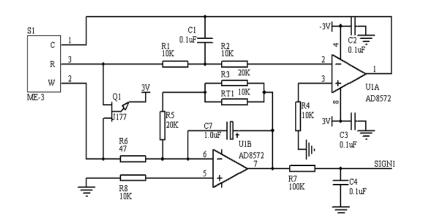
It is used for carbon monoxide detection in industrial occasions such as petroleum and petrochemical occasions, metallurgy, mine and environmental protection.

#### Technical Parameters

Detection Gas	Carbon monoxide (CO)	
Detection Range	0 $\sim$ 1000ppm	
Max Range	1500ppm	
Sensitivity	(0.080±0.02) µA/ppm	
Resolution	1ppm	
Response Time (T90)	≤25S	
Bias voltage	0mV	
Load Resistance	10Ω	
Repeatability	<2% Output	
Output Linearity	linear	
Stability (/month)	<5%	
Zero drift (-20°C $\sim$ 40°C)	9ppm	
Temperature range	-20℃~50℃	
Humidity range	15 % ~90 % RH	
Pressure range	Standard atmospheric pressure ±10 %	
Lifespan	2years (in air)	



#### **Basic Circuit**



MCP1700 OR HT7330 OR SE5119 C5 0.1uF 3V Vin Vout NC C+ GND C-VDD NC NC VOUT GND C8 .3U C9 C10 MAX660 luF ĺuF \_C11 10uF Battery 10ui



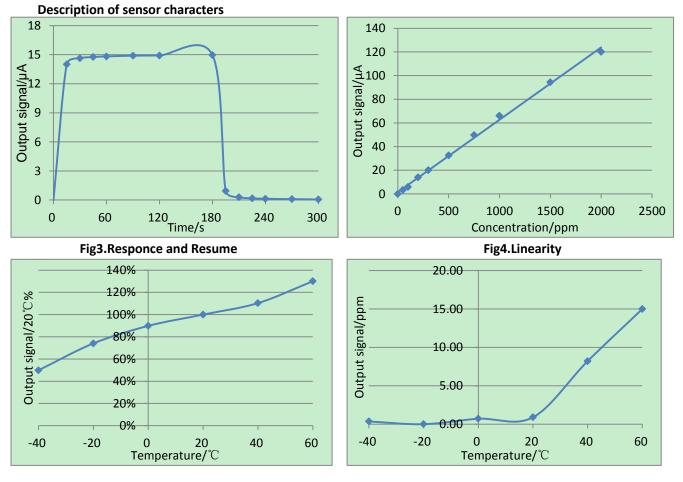


Fig5.Output of sensor at different temperature

Fig6.Zero output of sensor at different temperature

#### **Cross Interference**

MQ-E4-CO sensor also can respond to other gases besides target gas CO. Following data are t he response characteristics of the sensor to interferential gases at certain concentration for y our reference.

Stable2. Cross interference		
Interferential Gas	Concentration	MQ-E4-CO
H <sub>2</sub> S	100ppm	0ppm
SO <sub>2</sub>	20ppm	0ppm
H <sub>2</sub>	200ppm	100ppm
$C_2H_4$	100ppm	100ppm
NO	35ppm	9ppm
NO <sub>2</sub>	5ppm	2ppm

#### **Cautions!**

- Tin soldering is prohibited.
- Before using, power on to aging for more than 48 hours is necessary.
- Pins can't be broke off or bent.
- Don't disassemble the sensor to avoid the damage caused by electrolyte leakage.
- Avoid contacting organic solvent (including Silicone rubber and other adhesive), coatings, medicine, oil and high concentration gases.
- All the electrochemical sensors shall not be encapsulated completely by resin materials, and shall not immerse in pure oxygen environment, otherwise, it will damage the function of sensor
- All electrochemical sensors shall not be applied in corrosive gas environment, or the sensor will be damaged
- Zero calibration should be finished in clean air.
- During test and usage, sensors should avoid the gas inflow vertically
- The side for inflow can't be choked and polluted.
- The laminating film above the sensor surface can't be uncovered and damage.
- Excessive impact or vibration should be avoided
- It takes some time for the sensor to return to normal state after it is applied in high concentration gas
- Working electrode and reference electrode of the sensor shall be in short circuit when stored
- Prohibit to use the hot cement or sealant of which the curing temperature is higher than 80 °C

to make the capsulation for the sensor.

- Prohibit storage and usage for long time in alkaline gases with high concentration.
- Do not use the sensor when the shell is damaged